University of California San Diego CSE 110 - Fall 2020

User Story Acceptance Tests



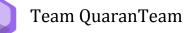
Philanthropy Connect

Team: QuaranTeam

Unduwap KandageDon - Project Manager Branson Beihl - Database Specialist Vivian Chiong - Senior System Analyst John Ge - Software Development Lead Patrick Jorgensen - Quality Assurance Lead Daniel Kubeck - Business Analyst Andrew Liang - Software Architect Tri Truong - Algorithm Specialist Danny Vo - Software Architect Angela Wang - User Interface Specialist Dominick Lee - Software Development Lead

Table of Contents

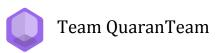
	Legend			
	Legend			
	Glossary			
	Glossary			
	Acceptance Test Cases			
	Title (with link)	Priority	Status	
AC :	1 - Login			
	AC-1.1: Register	1	С	
	<u>AC-1.2: Login</u>	1	С	
	AC-1.3: Logout	1	С	
	<u>AC-1.4: Continue as Guest</u>	3	D	
AC 2	AC 2 - User Profile			
	AC-2.1: Create User Profile	1	С	
	AC-2.2: Edit User Profile	1	С	
AC 3	3 - Explore Organizations and Events			
	AC-3.1.i: Filter Organizations by Cause	1	С	
	AC-3.1.ii: Filter Organizations by Distance	1	С	
	<u>AC-3.2.i: Filter Events by Skills</u>	2	С	
	AC-3.2.i: Filter Events by Distance	2	С	
AC 4	AC 4 - News Feed			
	AC-4.1: Manage Events (Organization)	1	С	



	<u>AC-4.2: Discover Following Organization's Events</u> <u>(Individual)</u>	1	С	
AC S	AC 5 - Organization Events			
	<u>AC-5.1: Create Event</u>	1	С	
	<u>AC-5.2: Edit Event</u>	1	С	
	<u>AC-5.3: Delete Event</u>	1	С	

AC 6 - Individuals to Organization Connect

AC-6.1.i: Follow Organization	1	С
AC-6.1.ii: Unfollow Organization	1	С
AC-6.2: View Organization's Information	1	С
AC-6.3: View Event's Information	1	С



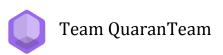
Legend

Priority

1	Must Have: Main features that make the application a minimum viable product
2	Should Have: Feature that would add useful functionality to the application
3	Nice to Have: Features that are not essential to the application's goal

Status

D: Dropped
NS: Not Started
IP: In Progress
C: Complete



Glossary

Users	The users of the application, including both organizations and individuals
Organizations	Users representing nonprofits, companies, or philanthropic groups
Individuals	Individual users of the app aiming to support a philanthropic cause
Cause	The philanthropic category that aligns with the organizations and their events. Causes could be general (health), specific (lung cancer), or religious (Christian).
Skills	These are skills that the individuals would have. Skills include knowing how to cook, knowing how to sew, knowing how to draw, knowing how to give speeches, and many more. These also include having resources such as time, money, or a car.

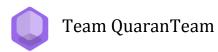
Team QuaranTeam

AC-1.1. Register

Priority	1 - Must Have	
Status	Complete	
Description	As a user, I want to have an account so that my session is remembered and my information is saved.	
Workflow	 The tester shall click on the "Continue with Google" button. The tester shall select an account to continue. The tester shall select "Individual". 	
Alternate Workflow	 The tester shall click on the "Continue with Facebook" button. The tester shall select an account to continue. The tester shall select "Organization". 	
Expected Result	The tester shall be redirected to the Profile Creation page.	
Actual Result	The tester is redirected to the Profile Creation page.	

AC-1.2: Login

Priority	1 - Must Have	
Status	Complete	
Description	As a user, I want to log in with my Google/Facebook associated account, so that I can use the application.	
Workflow	 The tester shall click the "Continue with Google" button. The tester shall press "Sign In". 	
Alternate Workflow	 The tester shall click the "Continue with Facebook" button. The tester shall press "Sign In". 	
Expected Result	The tester shall be redirected to the Home Page.	
Actual Result	The tester is redirected to the Home Page.	

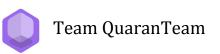


AC-1.3: Logout

Priority	1 - Must Have
Status	Complete
Description	As a user, I want to be able to log out of my account so that I can secure my account data.
Workflow	1. The tester shall click on the "Log out" button.
Expected Result	The tester shall be redirected to the login screen.
Actual Result	The tester is redirected to the login screen.

AC-1.4: Continue as Guest

Priority	3 - Nice to Have
Status	Dropped
Description	As an individual user, I want to continue as a guest so that I can use the application.
Workflow	1. The tester shall click on the "Continue as Guest" button.
Expected Results	The tester shall be redirected to the guest home page.
Actual Results	The tester is redirected to the guest home page.

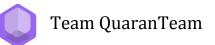


AC-2.1: Create User Profile

Priority	1 - Must Have
Status	Complete
Description	As a user, I want to have an account so that my profile is personalized and specified as an individual or organization.
Workflow Individual	 The tester shall fill in their information in the fields they choose: for individual users, these include the mandatory fields "First Name", "Last Name", "Zip", "Age", and optional fields "Causes", "Skills". The tester shall click the "Create" button.
Workflow Organization	 The tester shall fill in their information in the fields they choose: for organization users, these include the mandatory fields "Title", "Mission", "Zip", "Contact", "URL" and optional field "Causes". The tester shall click the "Create" button.
Expected Results	The tester shall be redirected to the home page.
Actual Results	The tester is redirected to the home page.

AC-2.2: Edit User Profile

Priority	1 - Must Have	
Status	Complete	
Description	As a user, I want to be able to edit my profile so that I can update my profile.	
Workflow	 The tester shall click on the "Edit" button. The tester shall edit the "Zip" field. The tester shall click "Save" at the bottom of the page. 	
Expected Result	The tester's "Zip" field of the tester's profile shall be displayed with the update.	
Actual Result	The tester's "Zip" field of the tester's profile is displayed with the update.	



AC-3.1.i: Filter Organizations by Cause

Priority	1 - Must Have
Status	Complete
Description	As an individual user, I want to be able to filter organizations by cause so that I can find organizations with causes that I'm passionate about.
Workflow	 The tester shall click on the "Find Org" button. The tester shall click on the "Causes" button at the right side of the navbar. The tester shall click on the "Animals" button in the dropdown menu.
Expected Results	The tester shall be presented with an updated list of organization cards that include organizations with the "Animals" tag in their causes field.
Actual Results	The tester is presented with an updated list of organization cards that include organizations with the "Animals" tag in their causes field.

AC-3.1.ii: Filter Organizations by Distance

Priority	1 - Must Have
Status	Complete
Description	As an individual user, I want to be able to filter organizations by distance so that I can find local organizations to support.
Workflow	 The tester shall click on the "Find Org" button. The tester shall click on the "Distance" button at the right side of the navbar. The tester shall use the slider to specify a search radius of 500km.
Expected Results	The tester shall be presented with an updated list of organization cards that include organizations within the search radius of 500km.
Actual Results	The tester is presented with an updated list of organization cards that include organizations within the search radius of 500km.



AC-3.2.i: Filter Events by Skills

Priority	2 - Should Have
Status	Complete
Description	As an individual user, I want to be able to filter events by skills so that I can find organizations to support with my skills.
Workflow	 The tester shall click on the "Find Event" button. The tester shall click on the "Skills" button at the right side of the navbar. The tester shall click on the "Cooking" button in the dropdown menu.
Expected Results	The tester shall be presented with an updated list of event cards that include events with the "Cooking" tag in their skills field.
Actual Results	The tester shall be presented with an updated list of event cards that include events with the "Cooking" tag in their skills field.

AC-3.2.ii: Filter Events by Distance

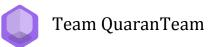
Priority	2 - Should Have
Status	Complete
Description	As an individual user, I want to be able to filter events by distance so that I can find local organizations to support.
Workflow	 The tester shall click on the "Find Event" button. The tester shall click on the "Distance" button at the right side of the navbar. The tester shall use the slider to specify a search radius of 500km.
Expected Results	The tester shall be presented with an updated list of event cards that include events within the search radius of 500km.
Actual Results	The tester is presented with an updated list of event cards that include events within the search radius of 500km.

AC-4.1: Manage Events (Organization)

Priority	1 - Must Have
Status	Complete
Description	As an organization user, I want to be able to manage my events on my news feed so that I can edit or delete event posts.
Test Workflow	1. The organization tester shall click on the "Home" page button from the navbar.
Expected Results	The organization tester sees their posts on their news feed, or a message instructing them to create a post.
Actual Results	The organization tester sees their posts on their news feed, or a message instructing them to create a post.

AC-4.2: Discover Following Organization's Events (Individual)

Priority	1 - Must Have
Status	Complete
Description	As an individual user, I want to be able to view my personalized news feed so that I can discover events from organizations that I follow.
Test Workflow	 The individual tester shall follow an organization that has an event, found on the "Find Org" page. The individual tester shall click on the "Home" page button from the navbar.
Expected Results	The individual tester shall see the event from the organization the tester has followed.
Actual Result	The individual tester sees the event from the organization the tester has followed.



AC-5.1: Create Event

Priority	1 - Must Have
Status	Complete
Description	As an organization user, I want to be able to create event posts so that individuals can view our events and connect with us.
Workflow	 The organization tester shall click on the "Post" tab. The organization tester shall enter required fields on information about their event, including the fields "Title", "Details", "Zip", "Date", and the optional field "Skills". Theorganization tester shall then click "Create".
Expected Results	The organization tester shall be presented with the event post on their home page news feed.
Actual Results	The organization tester is presented with the event post on their home page news feed.

AC-5.2: Edit Event

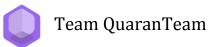
Priority	1 - Must Have
Status	Complete
Description	As an organization user, I want to be able to edit event posts so that people can receive updated information for our events.
Workflow	 The organization tester shall click the "Edit / Delete" button on the event they want to edit. The organization tester shall edit required fields on information about their event, including the fields "Title", "Details", "Zip", "Date", and the optional field "Skills". The organization tester shall then click "Save".
Expected Results	The organization tester shall be presented with the updated event post on their home page news feed.
Actual Results	The organization tester is presented with the updated event post on their home page news feed.

AC-5.3: Delete Event

Priority	1 - Must Have
Status	Complete
Description	As an organization user, I want to be able to delete an event from our news feed so that people see only correct and intended information.
Workflow	 The organization tester shall click the "Edit / Delete" button on the event they want to delete. The organization tester shall click "Delete" at the bottom of the popup.
Expected Results	On the home page news feed, the organization tester shall see that the event post has been removed.
Actual Results	On the home page news feed, the organization tester sees that the event post has been removed.

AC-6.1.i: Follow Organization

Priority	1 - Must Have
Status	Complete
Description	As an individual user, I want to be able to follow an organization so that I can see their events on my news feed.
Workflow	 The individual tester shall press the follow organization "+" button on an organization card with an event, found on the "Find Org" page. The individual tester shall click on the "Home" page button from the navbar.
Expected Result	The individual tester shall see the event from the organization the tester has followed.
Actual Result	The individual tester sees the event from the organization the tester has followed.

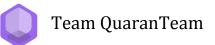


AC-6.1.ii: Unfollow Organization

Priority	1 - Must Have
Status	Complete
Description	As an individual user, I want to be able to unfollow an organization so that I can remove their events from my news feed.
Workflow	 The individual tester shall press the unfollow organization "✓" button on an organization card that they are already following with an event, found on the "Find Org" page. The individual tester shall click on the "Home" page button from the navbar.
Expected Result	The individual tester shall no longer see that the event from the organization the tester had followed is now gone.
Actual Result	The individual tester no longer sees that the event from the organization the tester had followed is now gone.

AC-6.2: View Organization's Information

Priority	1 - Must Have
Status	Complete
Description	As an individual user, I want to be able to view an organization's information so that I can learn about their mission and needs.
Workflow	1. The individual tester shall click on an organization card found on the "Find Org" page.
Expected Result	The individual user shall be presented with a pop-up containing the organization's information.
Actual Result	The individual user is presented with a pop-up containing the organization's information.



AC-6.3: View Event's Information

Priority	1 - Must Have
Status	Complete
Description	As an individual user, I want to be able to view an event's information so that I can see if I can help out.
Workflow	1. The individual tester shall click on an event card found on the "Find Event" page.
Expected Result	The individual user shall be presented with a pop-up containing the event's information.
Actual Result	The individual user is presented with a pop-up containing the event's information.